

California's Housing Future: Challenges and Opportunities

The Draft Statewide Housing Assessment 2025

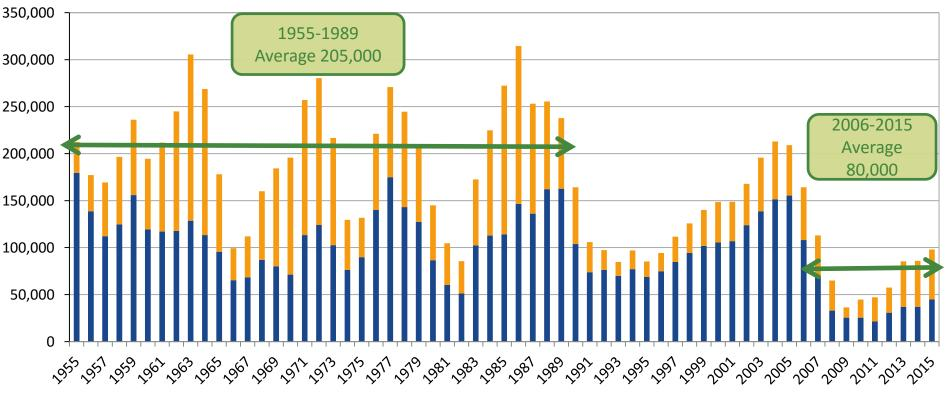


Permits

Production Not Keeping Pace With Projected Need 180,000 new homes needed annually

Annual New Housing Permits 1955-2015

Multifamily (2+ Units) Single Family



Source: Construction Industry Research Board/California Homebuilding Foundation Reports 2005, 2013, 2015; Graphic by HCD



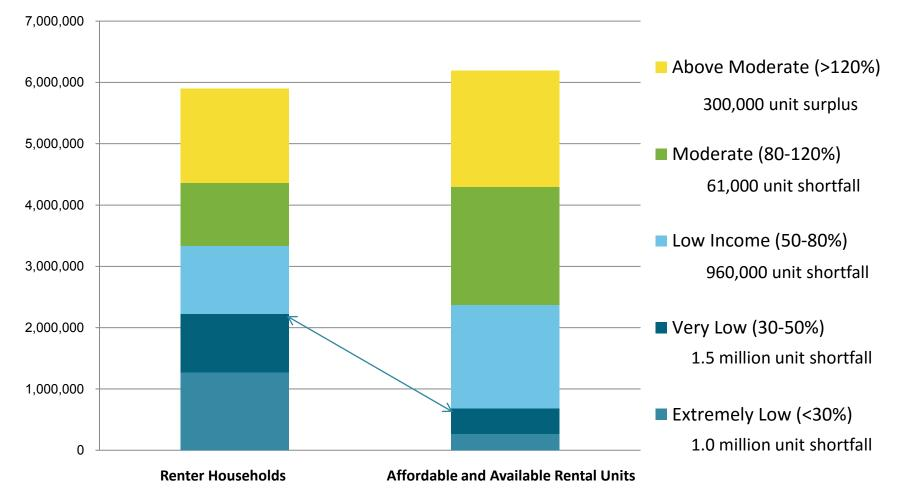
Nearly A Third of CA Renters are Paying More Than Half Their Income to Rent

Income	Total Renter Households (million)	% Rent Burdened	% Severely Rent Burdened
Extremely Low-Income	1.27	90%	80%
Very Low-Income	.95	87%	51%
Low Income	1.11	65%	18%
All Lower-Income Renter Households (80% AMI and below) Subtotal of above	3.33	81%	51%
Moderate-Income	1.03	35%	4%
Above Moderate-Income	1.54	8%	0%
All Renter Households Total	5.9	54%	30%

Source: 2016 National Low Income Housing Coalition tabulations of 2014 American Community Survey Public Use Microdata Sample (PUMS) housing file.



Renter Households in Greatest Need Outnumber Affordable Rentals (2:1)



Source: 2016 National Low Income Housing Coalition tabulations of 2014 American Community Survey Public Use Microdata Sample (PUMS) housing file. Graphic by HCD. #SHA2025 4

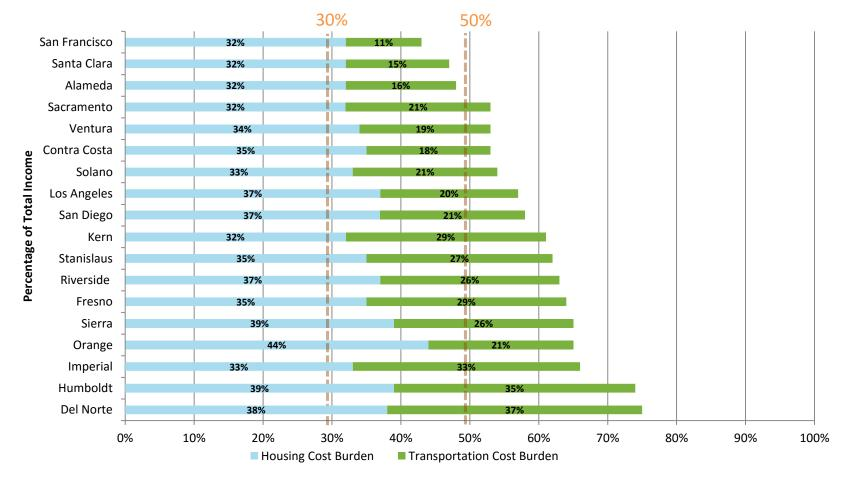


4th Cycle Production Job Availability Housing Unit Change Jobs Per 1000 Population 4th Cycle Years (2003-2014) by County 42 - 650 322 - 400 650 - 2,500 400 - 450 2,500 - 10,000 450 - 500 500 - 611 10,000 - 115,775

Sources: *Population:* U.S. Census Bureau, Population Division, 2015 Population Estimates. *Labor Force Estimates:* State of California Employment Development Department 2015 Labor Force by County, note counties with labor forces under 10,000 were excluded from the map. *Housing Unit Change:* DOF E5 Population and Housing Estimates for Cities, Counties, and the State; E8 Historical Population and Housing Estimates for Cities, Counties, and the State.



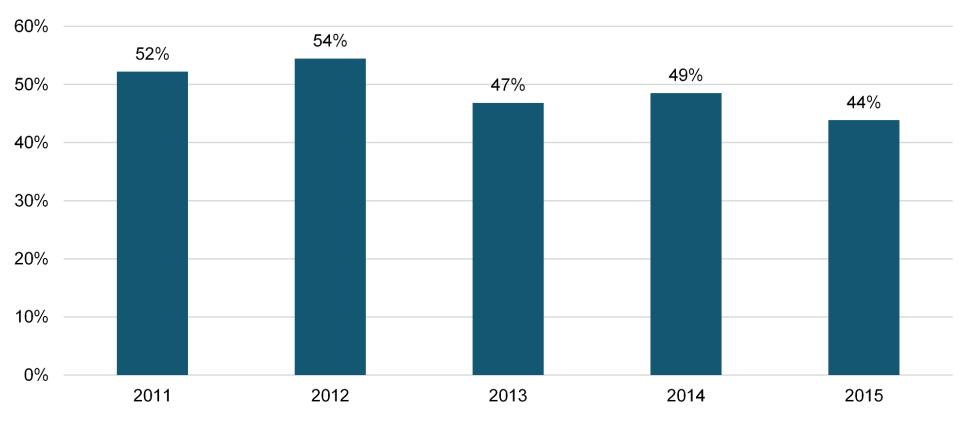
Housing and Transportation Cost Burdens Throughout California



Source: Center for Neighborhood Technology, Housing and Transportation Index, Average Percent of Income Spent on Housing and Transportation for Selected Counties. Graphic by HCD.

Annual Progress Report Compliance Only source of residential permits by income category.

Percent of Jurisdictions Submitting APRs (2011-15)





2015 Annual Progress Report by Jurisdiction Type

	APR Submissions	Total Jurisdictions	Percent
Charter Cities	51 submitted	121 Charter Cities	42%
Non-Charter City Jurisdictions	185 submitted	418 Non- Charter Cities	44% (44.3%)
Total	236 submitted	539 Total Jurisdictions	44% (43.7%)



High Housing Costs and Needs Have Consequences

- Environment/Transportation: As households move further from jobs, longer commutes raise transportation costs and pollution
- Economy: Lack of housing supply costs the California economy \$140-\$233 billion dollars annually.
- **Poverty:** When housing is factored in, California's poverty rate is the highest in the nation.
- Economic Mobility: Children that grow up exposed to poverty have a greater chance of lower economic mobility later in life.
- **Health**: Housing instability negatively impacts mental and physical health, and providing housing can lower public health and social services costs.
- Education: Children experiencing housing instability experience reduced academic outcomes.



Some Recent Gains

STATE:

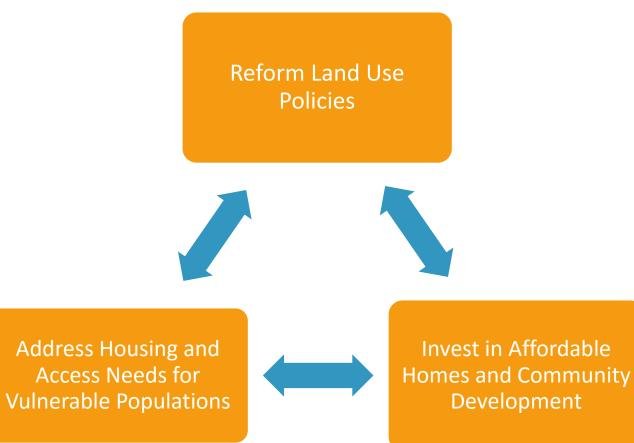
- ✓ "No Place Like Home" program created, \$2 billion in bonds authorized for permanent supportive housing.
- \checkmark \$150 million in new funding for homeless programs in 2016 Budget.
- ✓ Legislation to streamline the approval of Accessory Dwelling Units
- ✓ \$600 million for the Veterans Housing and Homelessness Prevention in 2014.
- ✓ 20 percent of Greenhouse Gas Reduction Fund revenues to fund the Affordable Housing Sustainable Communities Program, with at least half of the funds for affordable housing.

LOCAL:

 ✓ \$2.7 billion in local bonds, along with two local sales tax increases for affordable housing.



Potential Options to Address California's Housing Challenges



Questions and Discussion

